BOND MARKETS AND BANKS IN INTER-WAR JAPAN

Makoto Kasuya, Professor of Business History, Faculty of Economics, University of Tokyo

Discussion Paper No. IS/07/521 August 2007 The Suntory Centre
Suntory and Toyota International Centres
for Economics and Related Disciplines
Houghton Street
London WC2A 2AE
Tel: 020-7955-6699

Preface

A symposium was held in the Michio Morishima Room at STICERD in March 2007. This paper by Makoto Kasuya was one of two papers presented at this symposium, and we are grateful to Professor Kasuya for allowing the paper to appear as a discussion paper.

August 2007

Abstract

Issues of bonds increased in inter-war Japan, the main investors in bonds being banks because demand for loans declined in this period. Banks that were more tolerant of risks (that is, whose capital ratio was higher) made a larger amount of loans, which were riskier than bonds. While national bonds were traded actively in secondary markets, local bonds, corporate bonds, and bank debentures were not traded actively during this period. After the formation of cartels of banks and securities firms for bond underwriting and trading during the Great Depression, bond trading in secondary markets diminished, except for national bonds.

Keywords: Japanese banks, bond markets, inter-war period, the Great Depression, national bonds, corporate bonds, cartels, capital

© Makoto Kasuya. All rights reserved. Short sections of text, not to exceed two paragraphs, may be quoted without explicit permission provided that full credit, including © notice, is given to the source.

Bond Markets and Banks in Inter-war Japan

Makoto Kasuya

Introduction

During and soon after the First World War, Japan experienced an economic boom and an increase in overall price levels. After the financial panic of 1920, however, prices plunged and the Japanese economy remained sluggish during the 1920s. Moreover, the Great Kanto Earthquake struck the Tokyo region and caused great suffering. Owing to these difficulties, banks ran up considerable debts and saw big runs on several occasions. 1 The Showa Financial Crisis of 1927 was the largest of such runs, and forty-five banks closed.² In addition to these general economic circumstances, some institutional factors in the banking industry are thought to have contributed to the problems. Firstly, it was common practice in inter-war Japan for directors of industrial firms to assume directorships of banks, and the resultant symbiotic relationships led to banks extending large loans to related industrial firms, many of which were not repaid.³ Secondly, since because of a significant increase in deposits during the First World War, capital ratio to total assets declined, leading to severe agency problems in banking. And thirdly, although banks had become dependent on short-term deposits, their lending became more long term, because the sluggish economic conditions meant that loans to agriculture became a fixture, while those to industrial firms could not readily be recovered. In this way, Japanese banks faced an increased maturity mismatch.⁴

The main source of external funds for large non-financial firms at this time was the issue of stocks. Bank loans were usually short-term (about 60 to 90 days) and often rolled over; they were a source of industrial firms' working funds. The debt owed to the banks by large firms was in most cases less than their share capital. Corporate bond issues, however, increased rapidly after 1924 and became the main source of external funds for large firms in the late 1920s, before declining in the 1930s. The reasons for the dominance of bond issues were as follows. Firstly, because of plunging stock prices in 1920 and the sluggish recovery in the following decade, firms found it difficult to issue new shares. Secondly, the electric power and railway industries needed considerable long-term funding to develop significantly following the War, much of the investment towards which was raised on bond markets by corporations in those industries. Moreover, while the Commercial Code allowed companies to issue bonds up to the amount of their paid-up capital, a 1927 revision of the Electric Power Companies Law

permitted companies in the electric power industry to issue bonds up to twice their paid-up capital. The amount of corporate bonds issued between 1925 and 1935 was thus almost as large as that of national bonds, and twice as large as that of either local bonds or bank debentures. However, due to increasing hostilities with China in 1936, the trend of corporate bonds was reversed, and a surge in national bond issues saw the amount of national bonds become several times larger than the amounts of each of the other three kinds of bonds.⁵

Most banks held only a small amount of stock and, regarding stocks as risky, rarely underwrote them. Instead of purchasing stocks, financial institutions such as banks, trust companies, and insurance companies purchased more than half of the bonds issued in the inter-war period. As a result of bond purchases, the securities held by ordinary banks increased from 15 per cent of their total assets in 1925 to 27 per cent in 1936. Many banks accumulated huge amounts of bad debt, but the more successful institutions survived the crisis by investing in bonds. The trend of heavy investment in bonds is a trait common to all inter-war banking, although the same motives may be not be shared by each operator. For example, in the United Kingdom, when faced with declining demand for advances after 1932, the banks increased their bond holdings (especially government bonds). The same investment could also be seen in the United States, where banks faced massive bank runs; they sought to increase their investments in both cash reserves and government bonds.

As large amounts of bonds were issued, bond transactions in secondary markets naturally increased. National bonds had been listed on the Tokyo Stock Exchange (TSE) since its establishment in 1878, but the transaction volume had been minor except between 1878 and 1884. In order to promote bond transactions, in 1920 the government separated national bond brokers from the general brokers who mainly engaged in stock futures transactions, resulting in bond trading increasing on the TSE. Margin buying and selling of national bonds began on the TSE in 1925. Local bonds, bank debentures, and corporate bonds were listed only on the cash market, and the amounts involved in their transactions were much smaller than those for national bonds. In the 1930s transactions in the four kinds of bonds, especially those of national bonds, increased rapidly on the TSE. The amount of bonds traded over the counter by securities firms is assumed to have been several times greater than that of bonds traded on the TSE, even in the 1930s, although the amount of over-the-counter transactions is unclear.⁹

This paper aims to shed light on banks' bond holding and trading in inter-war Japan. In the section that follows, I analyse why banks, which were principal investors in bonds, bought bonds instead of making loans. I then examine how banks dealt in bonds, and primarily whether or not they tended to buy and hold newly issued bonds until their redemption dates. If they did buy new issues and hold them until redemption, we must conclude that secondary markets for bonds were thin and bonds were highly illiquid assets for banks. If, on the other hand, banks did not usually buy newly issued bonds and hold them until their redemption, it means that secondary markets were thick, bonds liquid, and that banks adapted their portfolios to financial market conditions for higher yields or lower risk. I then go on to examine whether there was a change in banks' bond trading during the inter-war period, before summarizing the above considerations and identifying the factors affecting banks' bond trading.

Banks' Motives for Holding Bonds

The amount of deposits in ordinary banks in Japan increased slightly after 1925 and peaked at 9.3 billion yen in 1928. In 1931, during the Great Depression, this figure declined to 8.3 billion yen, after which it increased. The amount of loans by ordinary banks declined between 1926 and 1934 (from ¥9.2bn in 1926 to ¥6.3bn in 1934), but aside from a slight decrease between 1929 and 1931 the amount of securities they held increased greatly in this period (¥2.2bn in 1926 and ¥3.9bn in 1934). In 1925 one-half of securities held by ordinary banks were national bonds, one-quarter were bank debentures and corporate bonds, one-fifth were stocks, and one-tenth were local bonds (Figure 1). The amount of bank debentures and corporate bonds owned by ordinary banks increased significantly between 1925 and 1928, and that of national bonds decreased between 1929 and 1931. Therefore, the ratio of bank debentures and corporate bonds to the total amount of securities increased until 1931. After 1932, however, the amount of national bonds increased rapidly. On the other hand the ratio of local bonds was stable, while the ratio of stocks continued to decline during the same period.

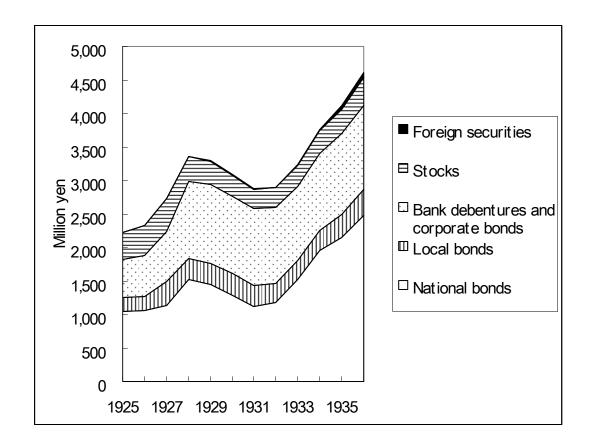


Figure 1
Securities held by ordinary banks

Sources: Banking Bureau of the Ministry of Finance, YBBMF (Tokyo, 1927-1939).

What factors affected banks' investment in securities? On the basis of earlier literature the following factors are assumed to have influenced banks' investments:

- Demand for loans was low, therefore banks bought bonds.
- In order to cope with bank runs banks invested in bonds, which could be sold or used as collateral for a loan.
- Securities companies distributed bonds (especially corporate bonds) to financial institutions.

In order to shed light on factors affecting the amount and composition of bonds held by banks, two regressions have been run.

Although no statistics are available showing the amounts of national bonds, local bonds, bank debentures, and corporate bonds held by each bank separately, the amounts of paid-up capital, reserves, and deposits of each bank are available in *Ōkurashō Ginkōkyoku Nenpō* (Yearbook of the Banking Bureau of the Ministry of Finance, hereafter YBBMF). The amounts

of paid-up capital, reserves, and deposits of ordinary banks were summed up by prefecture. Moreover, *YBBMF* also provides figures for the total amount of national bonds, total amount of local bonds, and total amount of bank debentures and corporate bonds held by ordinary banks in each prefecture, ¹⁰ the average rate of six-month term deposits, and the average rate of advances on promissory notes (the normal form of loan) in each prefecture. Regression analyses are done on the basis of figures by prefecture for the years 1928, 1932, and 1936. ¹¹

Firstly, bond ratio (BR, the ratio of the total amount of national bonds, local bonds, bank debentures, and corporate bonds in each prefecture to the sum of amounts of paid-up capital, reserves, and deposits in each prefecture) is regressed on spread in each prefecture (SPREAD, the average rate of advances on promissory notes minus the average rate of sixmonth time deposits in each prefecture), and capital ratio (CAPRAT, the ratio of total amount of paid-up capital and reserves to the total amount of paid-up capital, reserves, and deposits in each prefecture). Regression is done with OLS (ordinary least squares). SPREAD is an explanatory variable to indicate motives for bond holdings for high yields. Because banks can be expected to make more loans if spread is wider, the sign of the coefficient of SPREAD is expected to be minus. CAPRAT is an explanatory variable to indicate a bank's risk tolerance. Since the higher a bank's capital ratio is, the more tolerant to risks the bank is, a bank whose capital ratio is higher is expected to make more loans, the risks of which are higher than that of buying bonds. Therefore, the sign of the coefficient of CAPRAT is expected to be minus. In addition to these two variables, year dummy variables for the years 1932 and 1936 are added into the estimation. The result of the estimation is as follows (figures in parentheses are tvalues and ** denotes significance at the 1 per cent level, while * denotes significance at the 5 per cent level):

The signs of the coefficients of SPREAD and CATRAT are both minus as expected.

The second regression is run on the following equations:

RNB=a1+b1SECHOUSE+b2TERMDEP+b3LBDEP+b4Dum1932+b5Dum1936,

RLB=a2+b6LBDEP+b7Dum1932+b8Dum1936,

RBDCB=a3+b9SECHOUSE+b10TERMDEP+b11Dum1932+b12Dum1936.

RNB indicates the ratio of national bonds, RLB the ratio of local bonds, and RBDCB the ratio of the sum of bank debentures and corporate bonds, respectively, in each prefecture to the total amount of national bonds, local bonds, bank debentures, and corporate bonds in each prefecture. SECHOUSE is a dummy variable, which equals 1 if one or more offices of the three major securities firms (Nomura Securities Co., Yamaichi Securities Co., and Nikko Securities Co.) existed in each prefecture, and otherwise equals 0. LBDEP indicates the ratio of the outstanding amount of local bonds issued by a prefecture and cities and towns in the prefecture and publicly subscribed or underwritten by nongovernmental institutions, to the amount of deposits of ordinary banks in the prefecture. As large amounts of local bonds were directly bought and held by the Deposit Bureau of the Ministry of Finance (DBMF), these bonds are excluded from the outstanding amount. TERMDEP denotes the ratio of term deposits to total deposits of ordinary banks in each prefecture. Year dummy variables of 1932 and 1936 are also added.

Because these equations are share equations (RNB+RLB+RBDCB=1), estimation is done with SUR (seemingly unrelated regressions) and the sum of the coefficients of the same variables equals zero. SECHOUSE indicates the effects of transaction costs on bank bond holdings. For securities, which were more easily bought through institutions other than securities houses, the coefficient of SECHOUSE is expected to be minus. LBDEP is added to verify whether banks tended to hold bonds issued by local bodies where they were located, and the sign of its coefficient is expected to be plus. TERMDEP is an explanatory variable that indicates motives for holding bonds with an eye to deposit payments, and the sign of its coefficient is expected to be minus if a category of bonds (for example, national bonds) is held as reserves for payments of deposits.

Table 1
Factors affecting selection of bonds held by banks

	RNB	RLB	RBDCB
Intercept	0.75	0.07	0.18
	(11.09)**	(6.27)**	(2.69)**
SECHOUSE	-0.07		0.07
	(-2.30)*		(2.29)*
TERMDEP	-0.25		0.25
	(-2.23)*		(2.23)*
LBDEP	-0.24	0.24	
	(-6.37)**	(6.44)**	
DUM1932	-0.06	-0.02	0.09
	(-1.92)	(-1.33)	(2.74)**
DUM1936	0.08	-0.02	-0.06
	(2.33)*	(-1.35)	(-1.83)
Adj. R ²	0.15	0.22	0.15

Note: Figures in parentheses are t-values; ** denotes significance at 1 per cent level, * at 5 per cent level.

Sources: Banking Bureau of the Ministry of Finance, YBBMF (Tokyo, 1929, 1933, and 1937).

The result of the second estimation is shown in Table 1. The coefficient of SECHOUSE is significant and positive for RBDCB and negative for RNB. This result implies that bank purchasing of bank debentures and corporate bonds was heavily dependent on the activities of securities companies, while banks were able to purchase national bonds more easily through various intermediate institutions. The coefficient of TERMDEP is significant and negative for RNB and positive for RDBCB. This result implies that national bonds were held by banks as means of reserves for outstanding claims and that bank debentures and corporate bonds were better loan substitutes for banks than national bonds. The coefficient of LBDEP is

significant and positive for RLB and negative for RNB, thus confirming statistically that banks tended to hold bonds issued by local public bodies in their neighbourhood.

The two regression analyses confirm that:

- 1) Banks invested more in bonds in relation to loans
- 2) Banks held national bonds as reserve assets for payments of deposits
- 3) Banks tended to hold local bonds in the neighbourhood
- 4) Securities companies played an important role in distribution of bank debentures and corporate bonds.

Banks' Bond Trading

This section analyses how banks dealt in bonds and whether trading practices changed during the period under consideration. As a large number of bond transactions occurred outside exchanges, any analysis must explore individual banks' bond transactions, both within and outside exchanges. However, since no detailed records or materials exist showing individual banks' long term bond purchases or sales, I have used lists of securities holdings from semi-annual bank reports to shareholders – these show issues, face values, and book values of bonds held by a bank at the end of an accounting period (June 30 or December 31) – in order to explore banks' bond trading. Bank purchases and sales of bonds have been calculated on the basis of the following assumptions:

Firstly, that the net increase or decrease of an issue of bonds held by a bank between the end of year t and the end of year t-1 was a gross increase or decrease during year t. This assumption appears reasonable as the amount of bond issues for the banks examined changed relatively infrequently. Secondly, that an increase in the amount of bonds in the year of issue amounted to an acquisition of bonds in primary markets. I regard an increase in the amount of bonds after the year of issue as an acquisition of bonds in secondary markets. In the same way, I regard a decrease in the amount of bonds in the redemption year as indicating redemption of the bonds, and a decrease in an the amount of bonds before the year of the issue's redemption as a sale of bonds. However, I regard a small decrease of a bond issue as redemption if the bonds were actually redeemed, by drawing or by purchase, in that year. Finally, I regard as unknown any increase or decrease of bonds for which the issue remains unidentified due to incomplete description.

My examination begins with the year 1926 because corporate bond issues increased in the middle of the 1920s, and it concludes with 1935 because 5-per cent national bonds were

rolled over into 3.5-per cent bonds in 1936, causing a significant rise in redemptions of national bonds. In addition, financial market controls commenced in 1937 as a result of hostilities with China. The focus is on bond trading at four banks (Mitsubishi Bank, Aichi Bank, Hyakujū Bank, Akita Bank) during this period for three reasons. Firstly, listings of the securities of these four banks are available; this is unusual, because ordinary banks were not required to list securities in their semi-annual reports. Secondly, these banks held large numbers of bonds. I assume that banks holding large numbers of bonds also held numerous bond issues. These banks, accordingly, are adequate for this analysis, as I would expect increases and decreases in bonds to be recorded for multiple years. Thirdly, the number of mergers and acquisitions carried out by these banks is small. If a bank merged with (or acquired the operations of) another bank, we would be unable to identify the increase of an issue of bonds in the merger year as an increase by purchase in (primary or secondary) markets because the merger itself may have caused the increase. I regard such an increase as 'unknown', except for issues of bonds in the year of the merger (which I regard as obtained in primary markets). Consequently, banks that conducted few mergers and acquisitions are preferred for the purpose of this study. The selected four banks meet the latter two conditions, as shown in Table 2. Aichi Bank was located in central Japan, Hyakujū Bank in western Japan, and Akita Bank in northern Japan; thus these banks, often called regional banks, represent a geographical spread of Japanese banks.

Table 2

Data on the selected four banks (1928)

Bank	Head office in	Merger with and/or acquisition of another bank in	Deposits	Place in order of deposits of all the ordinary banks	Securities	Place in order of securities of all the ordinary banks
			(\000)		(\000)	
Mitsubishi	Tokyo	1929	555,080	5 th	322,894	2nd
Aichi	Nagoya, Aichi	1928	176,593	9 th	85,126	7th
Hyakuju	Shimonoseki, Yamaguchi	1928	41,512	33 rd	28,531	16th
Akita	Akita, Akita	1928, 1931	18,014	75 th	6,031	71st

Note: Mergers and acquisitions between 1926 and 1935 are listed. Acquisitions of operations of a branch are not listed because securities, normally held in the head office, are assumed not to have been received from an acquired branch.

Source: Banking Bureau of the Ministry of Finance, YBBMF (Tokyo, 1930).

Before considering each individual bank's bond trading, I should explain bond underwriting and distribution practices.¹²

- a) National bonds were underwritten by large banks from 1911 on, and these banks distributed the bonds themselves and through other banks and securities firms. Securities firms sometimes sub-underwrote the bonds. In 1932, however, the Bank of Japan began to purchase national bonds directly from the government and sell them to banks and other financial institutions.
- b) Local bonds issued by Tokyo, Osaka, and Nagoya Japan's three largest cities were usually underwritten by large banks in the respective cities. Local bonds issued by other cities and prefectures were normally bought by the Deposits Bureau of the Ministry of Finance or underwritten by trust companies and/or securities firms, though some were sold directly to investors. Local bonds underwritten by large banks were distributed by their underwriters and/or securities firms. The other local bonds, except for those bought by the DBMF, were distributed by their underwriters. In 1931 five major securities firms (Yamaichi Securities Co., Koike Securities Co., Nikkō Securities Co., Nomura Securities Co., and Fujimoto Bill Broker Bank, which was to be renamed Fujimoto Securities Co. in 1933) formed a cartel called Rokusankai to restrict severe competition in the underwriting and distribution of local bonds.

- c) Bank debentures were issued by special banks that were allowed to issue bonds by their acts. Bank debentures were directly sold to investors or underwritten and distributed by trust companies and/or securities firms.
- d) First-class corporate bonds were underwritten by large banks and large trust companies, which distributed them themselves and/or through securities firms. Second-class corporate bonds were underwritten and distributed by securities firms, with some also being sold directly to investors. 13 In the 1920s large banks often were the sole underwriters of corporate bonds. In 1933 large banks, trust companies, and insurance companies in Tokyo reached an agreement on bond issuance. They declared that they would give preference to, and exclusively underwrite, secured bonds issued by firms that had established sinking funds. After this agreement, large banks and trust companies typically formed a syndicate to underwrite each separate issuance of corporate bonds, while the five large securities firms, which had formed a cartel for local bonds, now jointly sub-underwrote corporate bonds. Banks and other financial institutions participated in the issuance of bonds and worked more cooperatively after the Great Depression than in the 1920s. Mitsubishi Bank underwrote the third largest amount of corporate bonds (\786m) between 1920 and 1939, with the Industrial Bank of Japan first (\1,469m) and Mitsui Bank second (\1,285m). 14 On the other hand, the three regional banks underwrote few bonds: the amount of corporate bonds underwritten by Aichi Bank in the same period was ¥77m, Hyakujū Bank's was ¥2m, and Akita Bank's was ¥1m. Consequently, Mitsubishi Bank's role as an underwriter will be considered as well as its role as an investor.

Let us begin with Mitsubishi Bank. In 1929 it acquired the business of Morimura Bank, which had deposits and securities at the time of purchase worth ¥29m and ¥9m in cash respectively, and it opened four offices in Tokyo. 15 Its deposits had increased rapidly in 1927 as money withdrawn from medium- or small-sized banks during the Showa Financial Crisis flowed into the Bank. 16 Loans, however, did not increase as much as deposits. On the other hand, the amount of securities increased faster than that of loans and exceeded the latter in 1927. Figure 2 shows the amount of securities held by the Bank; the ratio of bank debentures and corporate bonds to total securities holdings was high, as compared with the average composition of securities held by ordinary banks shown in Figure 1, while the same ratio for national bonds was low except for 1936.

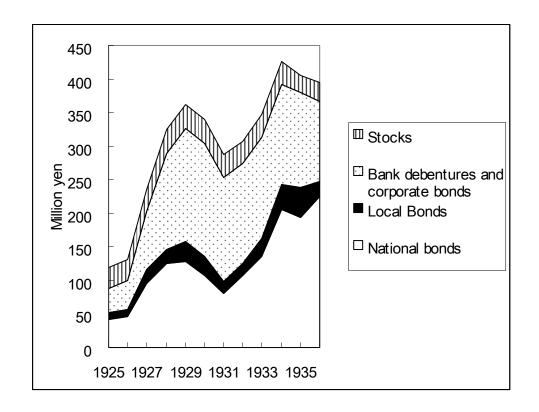


Figure 2
Securities held by Mitsubishi Bank

Sources: Mitsubishi Bank, Semi-annual Reports (Tokyo, 1925-1936).

Table 3
Mitsubishi Bank's bond trading (\000)

	1000 1005	1000 1005	1000 100=
NI-CII	1926-1929	1930-1932	1933-1935
National bonds	00.070	0.440	00.700
PSM	90,070	8,440	63,790
PPM	74,666	2,507	73,002
Unknown	2,661	0	0
(increase)	·	0.000	0
Redemption	2,574	3,060	0
Sale	102,790	66,501	26,019
Local bonds underwrit	•		2.250
PSM	2,050	0	2,350
PPM	32,951	0	33,171
Redemption	2,213	1,115	15,604
Sale	15,192	9,201	135
Local bonds not under PSM	•	_	2 000
	2,800	0	2,000
PPM	17,601	0	26,327
Unknown	2,864	0	0
(increase) Redemption	1,117	1,757	20,812
Sale	20,173	1,737	20,612
Bank debentures	20,173	U	U
PSM	2,190	3,203	1,000
PPM	97,977	15,450	63,300
Unknown	91,911	13,430	03,300
(increase)	9,425	0	0
Redemption	23,005	14,281	85,330
Sale	37,545	7,349	05,550
Corporate bonds unde	•		U
PSM	1,354	5,494	200
PPM	66,581	2,900	68,952
Unknown	·		•
(increase)	3,700	0	0
Redemption	10,805	415	40,616
Sale	12,976	17,204	110
Corporate bonds not u	•	•	
PSM	9,820	2,700	2,132
PPM	60,950	1,804	32,270
Unknown	·	·	•
(increase)	15,050	0	0
Redemption	25,770	6,652	46,783
Sale	17,000	2,963	3,155
Unknown	·		
(decrease)	4,300	0	0
Note: DSM denotes pur	obacca in accor	adam i marki ata ai	ad DDM danat

Note: PSM denotes purchases in secondary markets and PPM denotes purchases in primary markets.

Sources: Mitsubishi Bank, Semi-annual Reports (Tokyo, 1925-1935); Industrial Bank of Japan, List of Bonds (Tokyo, 1925-1936).

Table 3 shows Mitsubishi Bank's bond trading. While most of the other types of bonds were purchased in primary markets, approximately half the national bonds were purchased in secondary markets. During the period under consideration most national bonds were sold before their redemption. Although most of the local bonds underwritten by Mitsubishi Bank were sold before 1932, very few of them were sold after 1933. Similarly, over 90 per cent of the local bonds not underwritten by this bank were sold in the 1920s, but none were sold after 1930. Cessation of sales of underwritten local bonds occurred later than that of local bonds not underwritten by Mitsubishi Bank. All the local bonds sold were issued in the 1920s except for bonds of ¥135,000, which were issued in 1934 and sold in 1935. In other words, Mitsubishi Bank sold almost no local bonds issued in the 1930s. It sold a total of ¥35m in local bonds between 1926 and 1929, of which 41 per cent (¥14m) were sold in the year after the year of issue, and 44 per cent (¥16m) were sold in the second year after issue. When it did sell, Mitsubishi primarily sold local bonds within one or two years of issue. Although it underwrote many local bonds, it underwrote few bank debentures. It sold approximately 60 per cent of its bank debentures in the 1920s, one-third between 1930 and 1932, and none between 1933 and 1935. This trend resembles that for local bonds not underwritten by Mitsubishi Bank. Moreover, no bank debentures issued in the 1930s were sold in the same way as local bonds. Of the ¥37.5m of bank debentures sold between 1926 and 1929, 89 per cent (¥33m) were sold in the year following issue. Sales trends for corporate bonds underwritten by Mitsubishi Bank resemble those for local bonds underwritten by it. Sales trends for corporate bonds not underwritten by Mitsubishi also resemble those for local bonds not underwritten by it, although redeemed corporate bonds exceeded sold corporate bonds in the 1920s. Although Mitsubishi sold ¥23m in corporate bonds in the 1930s, it sold no corporate bonds issued after 1931. It sold a total of ¥30m of corporate bonds between 1926 and 1929, 82 per cent of which it sold (¥24m) in the year following issue. As with local bonds and bank debentures, when it did sell corporate bonds, it did so soon after their issue.

Secondary markets for national bonds were very wide and those for other kinds of bonds were not. Local bonds, bank debentures, and corporate bonds, however, were widely sold in the second half of the 1920s, especially in the year following issue. In contrast, very few of these three kinds of bonds issued in the 1930s were sold. Out of 31 issues of local bonds, 37 issues of bank debentures, and 51 issues of corporate bonds, all issued between 1930 and 1934 and held by Mitsubishi Bank: only 12 issues of local bonds, 8 of bank debentures, and 4 of corporate bonds were redeemed in the year after that of issue. Thus, Mitsubishi Bank held

numerous bond issues between 1933 and 1935 that it could have sold, but did not. The facts examined here suggest that market conditions for these three kinds of bonds changed significantly after the Great Depression.

Next let us examine Aichi Bank, most of whose offices were in Aichi Prefecture. In 1928 it acquired the operations of Fukada Bank in Tokyo, which held deposits and securities worth ¥2m and ¥1m in cash, respectively, and opened two branches in Tokyo. 17 Although they not increasing as rapidly in 1927 as those of Mitsubishi Bank, Aichi Bank's deposits increased steadily until June 1929. The amount of securities it held increased with the increase in deposits, while the amount of loans peaked in June 1926. During the Great Depression deposits decreased, and in the first half of 1932 they declined sharply with a run on banks in and around Nagoya (the amount of deposits peaked at ¥180m in June 1929 and bottomed at ¥114m in June 1932). After this bank run, Aichi Bank's deposits increased steadily once again and surpassed the 1929 peak in the first half of 1938. The amount of loans continued to decline after the bank run and began to increase in the second half of 1935. Compared with the average composition of securities of ordinary banks, Aichi Bank held few stocks but many local bonds, bank debentures, and corporate bonds in 1925 (Figure 3). Because the amount of national bonds increased significantly in 1927 and 1928, the ratio of national bonds to the total amount of securities increased as well. During the Great Depression and the bank run, the bank's holdings of national bonds and local bonds decreased. When deposits increased after 1933, only the amount of national bonds increased, while that of local bonds remained small. The amount of bank debentures and corporate bonds increased between 1925 and 1927 and then levelled off.

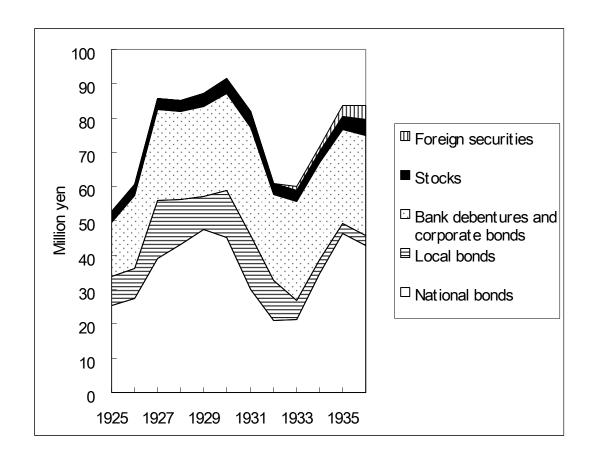


Figure 3
Securities held by Aichi Bank

Sources: Aichi Bank, Semi-annual Reports (Nagoya, 1925-1936).

Table 4
Aichi Bank's bond trading (\000)

	1926-1929	1930-1932	1933-1935
National bonds			
PSM	32,015	7,300	33,790
PPM	17,639	15,577	0
Unknown (increase)	13,097	0	0
Redemption	36,189	27,867	2,220
Sale	8,840	19,612	6,023
Local bonds			
PSM	4,681	1,790	245
PPM	12,115	8,980	3,759
Unknown (increase)	4,814	150	0
Redemption	13,388	1,299	12,899
Sale	4,902	7,779	100
Unknown (decrease)	2,275	0	150
Bank debentures			
PSM	2,330	1,390	500
PPM	2,300	4,380	4,750
Redemption	3,242	5,365	5,240
Sale	700	1,495	500
Unknown (decrease)	7	0	0
Corporate bonds			
PSM	14,280	2,979	2,400
PPM	27,038	9,605	23,380
Unknown (increase)	1,000	0	250
Redemption	28,319	1,965	19,467
Sale	4,628	8,850	2,270
Unknown (decrease)	0	1,000	250

Note: As Table 3.

Sources: Aichi Bank, Semi-annual Reports (Nagoya, 1925-1935); Industrial Bank of Japan, List of Bonds (Tokyo, 1925-1936).

National bonds were mainly purchased in secondary markets between 1926 and 1929 and between 1933 and 1935, and mainly purchased in primary markets during the Depression (Table 4); local bonds were purchased in primary markets throughout the period under consideration. So its purchases of these two kinds of bonds followed almost the same pattern as Mitsubishi Bank's. One-half of its bank debentures and one-third of its corporate bonds were purchased in secondary markets in the second half of the 1920s, while in the 1930s most were purchased in primary markets. The percentage of its purchases of corporate bonds in secondary markets in the 1920s is much higher than that of Mitsubishi Bank. All four kinds of bonds were generally held until their redemption dates with the exception of a large number of sales of national bonds and local bonds during the Depression (especially in the year of the bank run) and a high percentage of sales of national bonds after 1933. Although Aichi Bank increased its holdings of national bonds after the bank run, it sold them during the same period. The dominance of sales over redemptions of national bonds between 1933 and 1935 parallels the case of Mitsubishi Bank.

The third bank we look at is Hyakujū Bank, which operated mostly in Yamaguchi Prefecture. Hyakujū Bank experienced a business crisis in 1913 and received capital subscriptions from Mitsubishi Bank and Yamaguchi Bank in Osaka. Mitsubishi Bank took a one-third stake in Hyakujū Bank and dispatched senior executives to it. It is not known, however, how Mitsubishi Bank participated in the bank's management. For example, of 302 issues of bonds that Hyakujū Bank owned between 1926 and 1936, 105 were owned by Aichi Bank and 85 by Mitsubishi Bank. I assume, therefore, that Hyakujū Bank selected issues of bonds at its own discretion. In 1928 it merged with two small banks in Yamaguchi. One was Bōchō Bank, which had deposits and securities at the end of 1927 worth ¥4m and ¥2m respectively. The other was Hagi Bank, with deposits and securities at the same time worth ¥2m and ¥1m respectively. It also acquired the operations of the Shimonoseki Branch of Mitsui Bank and received its deposits of ¥4m.¹⁸

If increases by mergers and acquisitions are excluded, Hyakujū Bank's deposits did not increase much until 1933, though it did not see tremendous withdrawals of money during the Great Depression. Deposits increased gradually from 1934 on. After declining in 1926 and 1927 the amount of loans levelled off until 1933, at which point they began to increase. Over the same time period, the amount of securities increased until 1928 and levelled off until 1932, after which it began to increase until levelling off again in 1935. Thus, the amount of loans was smaller than that of securities from 1927 on. Over one-half of the securities possessed by this

bank were bank debentures and corporate bonds, and the ratio of national bonds to the total amount of securities was less than one-fourth (Figure 4). This composition is very different from the average composition of ordinary banks. In some of Hyakujū Bank's semi-annual reports in the second half of the 1920s, management states that the bank could not find customers to lend money to and had no other option than to purchase bonds. These statements support the findings of our first section.

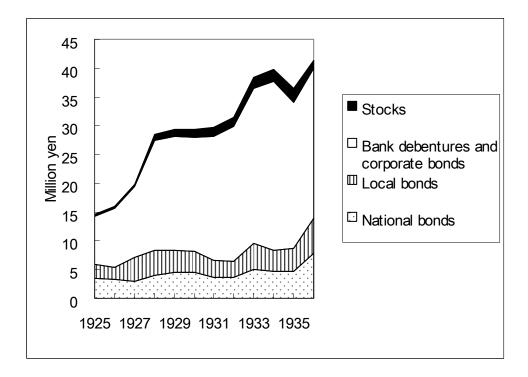


Figure 4
Securities held by Hyakuju Bank

Sources: Hyakuju Bank, Semi-annual Reports (Shimonoseki, 1925-1936).

Table 5
Hyakujū Bank's bond trading (\000)

	1926-1929	1930-1932	1933-1935
National bonds			
PSM	324	97	1,000
PPM	2,381	318	0
Unknown (increase)	221	0	0
Redemption	2,310	57	510
Sale	0	1,031	251
Unknown (decrease)	1	15	0
Local bonds			
PSM	150	0	3,988
PPM	5,201	140	4,324
Unknown (increase)	563	300	0
Redemption	4,408	708	6,541
Sale	92	272	345
Unknown (decrease)	55	459	294
Bank debentures			
PSM	500	780	250
PPM	9,430	4,735	4,420
Unknown (increase)	19	0	0
Redemption	3,574	5,083	11,595
Sale	0	0	0
Unknown (decrease)	1	1	2
Corporate bonds			
PSM	2,107	2,220	4,308
PPM	11,459	2,266	21,830
Unknown (increase)	0	0	500
Redemption	7,982	796	17,887
Sale	380	0	0
Unknown (decrease)	37	0	500

Note: As Table 3.

Sources: Hyakujū Bank, Semi-annual Reports (Shimonoseki, 1925-1935); Industrial Bank of Japan, List of Bonds (Tokyo, 1925-1936).

Hyakujū Bank's bond trading was different from Aichi Bank's in two respects (Table 5). Firstly, it sold only \251,000 worth of national bonds between 1933 and 1935, whereas Aichi Bank sold a large amount of national bonds. Secondly, it acquired local bonds, bank debentures, and corporate bonds mainly in primary markets even in the 1920s, whereas Aichi Bank purchased in both primary and secondary markets. Having said that, there are similarities between the operations of the two banks: they both bought national bonds in secondary markets between 1933 and 1935, and then held bonds other than national bonds until redemption. They invested in newly issued bonds and continued to own them until their redemption dates, except for a high ratio of national bond sales between 1930 and 1932.

Lastly, we look at Akita Bank, most of whose offices were in Akita Prefecture. In 1928 it merged with Senhoku Bank, which had deposits and securities at the end of 1927 worth ¥2m and ¥0.2m respectively, and acquired the operations of Ikeda Bank, with deposits and securities at the same time of only ¥0.3m and ¥0.02m respectively. In 1931 it acquired the deposits and loans of Noshiro Bank, with deposits at the end of 1930 worth ¥1m. 19 After the merger and acquisition in 1928 the amount of this bank's deposits increased guickly. In 1931 many banks in Akita Prefecture saw mass bank withdrawals, but the run did not spread to Akita Bank. Its deposits stagnated during the Great Depression, but increased steadily from 1932. During the period from 1929 to 1934 the amount of loans declined, levelled off in 1935,²⁰ and began to increase in 1936. In contrast, a reduction in 1932 aside, the amount of securities increased until 1935. As a result, the amount of securities exceeded that of loans in 1933. Akita Bank stated in several of its semi-annual reports that it had surplus funds and invested them in bonds. In 1925 more than 80 per cent of securities possessed by this bank were national bonds (Figure 5), but this number continued to decline as the amount of bank debentures and corporate bonds increased, so that by 1932 three guarters of the securities it held were bank debentures and corporate bonds—a composition similar to that of Hyakuju Bank. After 1933 the ratio of national bonds increased and reached 38 per cent in 1936, which is lower than the average ratio of ordinary banks. Akita Bank possessed few local bonds and stocks.

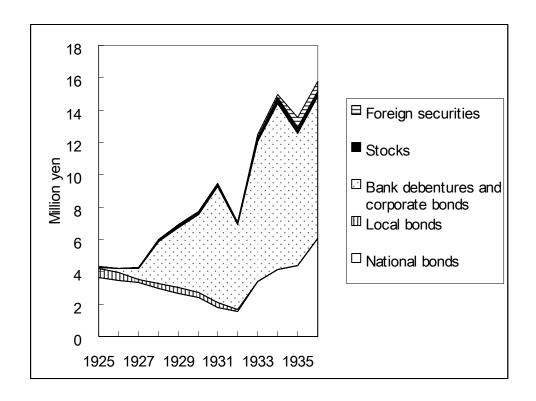


Figure 5
Securities held by Akita Bank

Sources: Akita Bank, Semi-annual Reports (Akita, 1925-1936).

Table 6
Akita Bank's bond trading (\000)

	1926-29	1930-32	1933-35
National bonds			
PSM	544	15	500
PPM	1,135	32	3,000
Unknown (increase)	176	0	0
Redemption	1,296	109	85
Sale	1,545	1,179	451
Local bonds			
PSM	0	0	0
PPM	180	0	5
Unknown (increase)	77	0	0
Redemption	445	141	66
Sale	40	75	0
Unknown (decrease)	0	0	77
Bank debentures			
PSM	700	0	0
PPM	480	260	550
Unknown (increase)	17	0	0
Redemption	90	77	1,377
Sale	0	0	0
Corporate bonds			
PSM	610	2,435	2,950
PPM	1,115	542	9,775
Unknown (increase)	1,400	0	0
Redemption	242	1,517	9,070
Sale	280	0	0

Note: As Table 3.

Sources: Akita Bank, Semi-annual Reports (Akita, 1925-1935); Industrial Bank of Japan, List of Bonds (Tokyo, 1925-1936).

Like Hyakujū Bank, Akita Bank bought national bonds through the primary market in the 1920s and also bought few national bonds during the Great Depression (Table 6). Although

Aichi Bank and Hyakujū Bank bought them through secondary markets after 1933, Akita Bank continued to buy them through primary markets. It bought bank debentures and corporate bonds through secondary markets as well as primary markets in the 1920s, and its ratio of such purchases in secondary markets, like Aichi Bank's, declined from 1933, whereas Hyakujū Bank's increased slightly. The ratio of sold national bonds to redeemed national bonds is higher than for the other three kinds of bonds (as with Aichi Bank and Hyakujū Bank), but Akita's ratio of sold national bonds in the 1920s is the highest of the three regional banks. It tended to retain its local bonds, bank debentures, and corporate bonds until redemption, though in the 1920s it sold more corporate bonds than it redeemed.

Concluding Remarks

The main investors in corporate bonds in the inter-war period were financial institutions, and in prefectures where demand for money was lower banks bought more bonds, as is evident in the cases of Hyakujū Bank and Akita Bank. In the 1920s large banks like Mitsubishi Bank and Aichi Bank purchased national bonds in secondary markets, but after the Great Depression medium-sized banks like Hyakujū Bank came to utilise secondary markets for buying national bonds. In the 1920s only Mitsubishi Bank sold national bonds on a large scale. Akita Bank sold more national bonds than it redeemed in the 1920s, as did Aichi Bank after the Great Depression. The period 1930-1932 was a stage of transition in the purchasing and selling of national bonds. The three regional banks were distant from Tokyo, so presumably they dealt in national bonds outside the TSE, with over-the-counter transactions developing throughout Japan. Mitsubishi Bank sold large amounts of local bonds, bank debentures, and corporate bonds in the 1920s, but very few in the 1930s. Although the three regional banks purchased these three kinds of bonds mainly in primary markets, Aichi Bank and Akita Bank bought them in secondary markets more actively in the 1920s than after the Great Depression. The three regional banks sold few bonds other than national bonds during the period under consideration, and over-the-counter transactions of these three kinds of bonds probably did not develop in the 1930s.

There are three factors affecting both the inactivity of secondary markets for these three kinds of bonds in comparison with national bonds, and the 1933 - 35 decrease in the purchasing of these three kinds of bonds by investors like Aichi Bank and Akita Bank from underwriters like Mitsubishi Bank. Firstly, the credibility of these bonds depends upon the issuer, while maturity, coupon rates, and redemption dates vary from issue to issue. Thus when an investor intends to sell them before the redemption date it is harder to find buyers for an issue of these bonds

than it may be with national bonds. Hence, trading of these kinds of bonds is generally less active than that of national bonds (and even in the case of national bonds a few benchmark bonds are traded actively but the others are not). Secondly, issues of re-funding bonds increased, and such re-funding bonds sold well in the middle of the 1930s. Moreover, many holders of redeemed bonds were able to apply for newly issued bonds in exchange for redeemed ones. Thus, compared with the second half of the 1920s, after the Great Depression underwriters like Mitsubishi Bank could sell them more easily in the year of issue (and were not compelled to sell bonds in the year following issue). Finally, after the agreement in 1933, the banks formed syndicates to underwrite corporate bonds after the agreement in 1933, a significant departure from the 1920s; after the formation of Rokusankai in 1931, securities firms also formed underwriting syndicates for local bonds and sub-underwriting syndicates for corporate bonds, and the practice became more widespread than in the preceding decade.²¹ As bonds came to be underwritten and distributed co-operatively, underwriters were left holding few underwritten bonds other than what they had decided to add to their portfolio in advance.

Acknowledgements

Financial assistance from the Japan Society for the Promotion of Science (Historical and Institutional Analysis of the Capital Market in Japan: Comparing with Advanced and Developing Countries, Creative Scientific Research Project 2003-2007) is gratefully acknowledged. The author is grateful to Stefano Battilossi, Leslie Hannah, Janet Hunter, Masanao Itoh, Takashi Nanjo, Kiyoshi Nikami, Ian Nish, Tetsuji Okazaki, Catherine Schenk, Masato Shizume, Edmund R. Skrzypczak, Kazuo Wada, and participants of seminars held at The University of Tokyo and the London School of Economics and Political Science for their helpful comments. All errors are, of course, the author's.

Notes

- 1 For more on Japanese banking, see Goldsmith, *The Financial Development of Japan*; Tamaki, *Japanese Banking*; Hoshi and Kashyap, *Corporate Financing and Governance in Japan*.
- 2 Yabushita and Inoue, "The Stability of the Japanese Banking System."
- 3 Kato, *Honpō ginkō-shi ron*; Okazaki, Sawada, and Yokoyama, "Measuring the Extent and Implications of Director Interlocking."
- 4 Teranishi, Evolution of the Economic System in Japan, 136-142.
- 5 Shimura, *Nihon shihon shijō bunseki*, 279-334; Shimura, ed., *Nihon kōshasai shijō shi*, 37-79.
- 6 Asajima, "Ryōtaisenkan ni okeru chihō ginkō no yūkashōken shoyū"; Ishii and Sugiyama, eds., *Kin'yū kiki to chihō ginkō*.
- 7 Ross, "Bank Advances and Industrial Production"; Capie and Collins, *Have the Banks Failed British Industry?*, 44-59.
- 8 Friedman and Schwartz, *A Monetary History of the United States*, 449-462; Calomiris and Wilson, "Bank Capital and Portfolio Management." Calomiris and Wilson emphasize that banks decreased loans in order to reduce depositor risk as banks' capital issuance costs increased during the Great Depression.
- 9 Shimura, ed., Nihon kōshasai shijō-shi, 74-75.
- 10 The amounts of national bonds, local bonds, and bank debentures and corporate bonds of a branch in Prefecture A of Bank X, whose head office existed in Prefecture B, were in *YBBMF* included in the amounts of national bonds, local bonds, bank debentures, and corporate bonds, respectively, of Prefecture A. In contrast, the amounts of paid-up capital, reserves, and deposits were summed up by banks in *YBBMF* and summed up by prefectures by the author. Thus, the basis of summation of figures for paid-up capital, reserves, and deposits is different from that for the four kinds of bonds. But since a bank normally held securities at its head office, the gap between the two summation bases does not cause serious problems for our analysis.
- 11 Because Okinawa is far removed from the other prefectures, it is excluded from the regressions.
- 12 Kasuya, "Securities Markets and a Securities Company."
- 13 For the underwriting capabilities of banks and securities companies, see Konishi, "Bond Underwriting by Banks"; *idem*, "Bond Underwriting Syndicates."
- 14 Kikkawa, "Senkanki no shasai hakkō to nanadai kin'yū keitō."
- 15 Mitsubishi Ginkō-shi Hensan linkai, *Mitsubishi Ginkō-shi*, 196-214.
- 16 Okazaki, "Showa Kin'yū Kyōko to Mitsubishi Ginkō."

- 17 Osawa, Aichi Ginkō yonjūrokunen-shi, 217-265.
- 18 Yamaguchi Ginkō, Yamaguchi Ginkō-shi, 344-407.
- 19 Akita Ginkō, Akita Ginkō hachijunen-shi, 377-397.
- 20 Akita Bank, like other banks that had suffered as a result of large amounts of long-term loans secured by property, requested the government-related Japan Hypothec Bank to take over its debts, which the latter did. For loans secured by property, see Nanjo, "Developments in Land Prices and Bank Lending in Interwar Japan."
- 21 Yamaichi Shōken, Yamaichi Shōken-shi, 725.

References

- Aichi Bank. Eigyō hōkokusho (Semi-annual Reports). Nagoya: Aichi Bank, 1925-1936.
- Akita Bank. Eigyō hōkokusho (Semi-annual Reports). Akita: Akita Bank, 1925-1936.
- . Akita Ginkō hachijūnen-shi (Eighty-year History of Akita Bank). Akita: Akita Bank, 1959.
- Asajima, Shōichi. "Ryōtaisenkan ni okeru chihō ginkō no yūkashōken shoyū" (Regional Banks' Securities Holdings in the Inter-war Period). Chiho Kin'yu-shi Kenkyu, no. 9 (1978): 22-62.
- Banking Bureau of the Ministry of Finance. *Ōkurashō Ginkōkyoku nenpō* (Yearbook of the Banking Bureau of the Ministry of Finance, YBBMF). Tokyo: Banking Bureau of the Ministry of Finance, 1925-1939.
- Calomiris, Charles W., and Berry Wilson. "Bank Capital and Portfolio Management: The 1930s 'Capital Crunch' and the Scramble to Shed Risk." *Journal of Business* 77, no. 3 (2004): 421-455.
- Capie, Forrest, and Michael Collins. *Have the Banks Failed British Industry?* London: Institute of Economic Affairs, 1992.
- Friedman, Milton, and Anna J. Schwartz. *A Monetary History of the United States, 1867-1960.*Princeton: Princeton University Press, 1963.
- Goldsmith, Raymond W. *The Financial Development of Japan, 1868-1977.* New Haven, CT: Yale University Press, 1983.
- Hyakujū Bank. *Eigyō hōkokusho* (<u>Semi-annual Reports</u>). Shimonoseki: Hyakujū Bank, 1925-1936.
- Hoshi, Takeo, and Anil Kashyap. *Corporate Financing and Governance in Japan: The Road to the Future.* Cambridge, MA: MIT Press, 2001.
- Industrial Bank of Japan. *Zenkoku kōshasai meisaihyō* (<u>List of Bonds in Japan</u>). Tokyo: Industrial Bank of Japan, 1925-1936.
- Ishii, Kanji, and Kazuo Sugiyama, eds. *Kin'yū kiki to chihō ginkō: senkanki no bunseki* (Regional Banks in Financial Crisis: An Analysis of the Inter-war Period). Tokyo: University of Tokyo Press, 2001.
- Kasuya, Makoto. "Securities Markets and a Securities Company in Interwar Japan: The Case of Yamaichi." In *Coping with Crisis: International Financial Institutions in the Interwar Period*, edited by Makoto Kasuya. Oxford: Oxford University Press, 2003: 200-226.
- Katō, Toshihiko. *Honpō ginkō-shi ron* (<u>Analysis of Japanese Banks</u>). Tokyo: University of Tokyo Press, 1957.
- Kikkawa, Takeo. "Senkanki no shasai hakkō to nanadai kin'yū keitō" (<u>Bond Issuance and Seven Large Financial Groups in the Inter-war Period</u>). *Shoken Kenkyu*, no. 69 (1983): 89-143.

- Konishi, Masaru. "Bond Underwriting by Banks and Conflicts of Interest: Evidence from Japan during the Pre-war Period." *Journal of Banking & Finance* 26 (2002): 767-793.
- . "Bond Underwriting Syndicates Organized by Commercial Banks: Evidence from Prewar Japan." *Journal of Japanese & International Economies* 19 (2005): 303-321.
- Mitsubishi Bank. *Eigyō hōkokusho* (<u>Semi-annual Reports</u>). Tokyo: Mitsubishi Bank, 1925-1936.
- Mitsubishi Ginkō-shi Hensan linkai (<u>Editorial Committee for the History of Mitsubishi Bank</u>). *Mitsubishi Ginkō-shi* (<u>History of Mitsubishi Bank</u>). Tokyo: Mitsubishi Bank, 1954.
- Nanjo, Takashi. "Developments in Land Prices and Bank Lending in Interwar Japan: Effects of the Real Estate Finance Problem on the Banking Industry." *Monetary and Economic Studies* 20, no. 3 (2002): 117-142.
- Okazaki, Tetsuji. "Showa Kin'yū Kyōko to Mitsubishi Ginkō" (<u>The Showa Financial Crisis and Mitsubishi Bank</u>). *Mitsubishi Shiryokan Ronshu*, no. 5 (2004): 133-153.
- ——, Michiru Sawada, and Kazuki Yokoyama. "Measuring the Extent and Implications of Director Interlocking in the Pre-war Japanese Banking Industry." *Journal of Economic History* 65, no. 4 (2005): 1082-1115.
- Osawa, Kichigoro. *Aichi Ginkō yonjūrokunen-shi* (<u>Forty-six-year History of Aichi Bank</u>). Nagoya: Tokai Bank, 1944.
- Ross, Duncan M. "Bank Advances and Industrial Production in the United Kingdom during the Inter-war Years: A Red Herring?" In *European Industry and Banking between the Wars: A Review of Bank-Industry Relations*, edited by Phillip L. Cottrell, Håkan Lindgren, and Alice Teichova. Leicester: Leicester University Press, 1992: 183-201.
- Shimura, Kaichi. *Nihon shihon shijō bunseki* (<u>Analysis of Japanese Securities Markets</u>). Tokyo: University of Tokyo Press, 1969.
- ———, ed. *Nihon kōshasai shijō-shi* (<u>History of Japanese Bond Markets</u>). Tokyo: University of Tokyo Press, 1980.
- Tamaki, Norio. *Japanese Banking: A History, 1859-1959*. Cambridge: Cambridge University Press, 1995.
- Teranishi, Juro. *Evolution of the Economic System in Japan*. Cheltenham: Edward Elgar, 2005.
- Yabushita, Shiro, and Atsushi Inoue. "The Stability of the Japanese Banking System: A Historical Perspective." *Journal of Japanese & International Economies* 7, no. 4 (1993): 387-407.
- Yamaguchi Bank. Yamaguchi Ginkō-shi (<u>History of Yamaguchi Bank</u>). Shimonoseki: Yamaguchi Bank, 1968.

Yamaichi Securities Co. *Yamaichi Shōken-shi* (<u>History of Yamaichi Securities</u>). Tokyo: Yamaichi Securities, 1958.