

LSE Research Online

Peter Kopecky, Jan-Hinrik Meyer Sahling, Francisco Panizza, Gerardo Scherlis, Christian Schuster, Maria Spirova

Party patronage in contemporary democracies: results from an expert survey in twenty-two countries from five regions

Article (Accepted version) (Refereed)

Original citation:

Kopecky, Peter, Meyer Sahling, Jan-Hinrik, Panizza, Francisco, Scherlis, Gerardo, Schuster, Christian and Spirova, Maria(2016) Party patronage in contemporary democracies: results from an expert survey in twenty-two countries from five regions. European Journal of Political Research, 55 (2). pp. 416-431. ISSN 1475-6765

DOI: 10.1111/1475-6765.12135

© 2016 European Consortium for Political Research

This version available at: http://eprints.lse.ac.uk/64829/

Available in LSE Research Online: May 2016

LSE has developed LSE Research Online so that users may access research output of the School. Copyright © and Moral Rights for the papers on this site are retained by the individual authors and/or other copyright owners. Users may download and/or print one copy of any article(s) in LSE Research Online to facilitate their private study or for non-commercial research. You may not engage in further distribution of the material or use it for any profit-making activities or any commercial gain. You may freely distribute the URL (http://eprints.lse.ac.uk) of the LSE Research Online website.

This document is the author's final accepted version of the journal article. There may be differences between this version and the published version. You are advised to consult the publisher's version if you wish to cite from it.

Party Patronage in Contemporary Democracies: Results from an Expert Survey in Twenty-two Countries from Five Regions

Peter Kopecky, Jan-Hinrik Meyer Sahling, Francisco Panizza, Gerardo Scherlis, Christian Schuster, Maria Spirova

The exercise of political patronage within the state is an enduring phenomenon in the political world and has received considerable scholarly attention. Why do patronage systems emerge? Why does patronage differ between countries? Why is patronage a principal method of staffing bureaucracies in one area of the state while elsewhere the state institutions appear to be much stronger in resisting interference from (party) politicians? A lively scholarly debate exists around these questions. Some authors emphasize the role of historical legacies as the principal factor for the emergence and/or endurance of patronage systems (Shefter 1994; Piattoni 2001), others focus on the structure of party systems and political competition (Geddes 1994; O'Dwyer 2006; Grzymala-Busse 2007). Numerous authors emphasize organizational and ideological characteristics of political parties (Panebianco 1988; Kemahlioglu 2012; Cruz & Keefer 2015) as the key driver of patronage. There is also a rich literature on the politicization of the civil service, which emphasizes the impact of administrative traditions, public management reform, and the party change in government (Peters & Pierre 2004; Lewis 2008; Painter & Peters 2010; Dahlström & Niklasson 2013).

No matter what explanations are offered by scholars, however, most literature on patronage politics points to the negative consequences of these practices. Contrary to professional bureaucracies, patronage politics is typically regarded as an obstacle to economic development; it promotes public sector corruption and lowers the capacity of agencies to manage policy programmes (Evans & Rauch 1999; Lewis 2008; Bearfield 2009; Dahlstroem et al. 2012). Moreover, the literature dealing with these questions highlights difficulties in reforming systems in which patronage has come to play a large role in public service and in partian politics (Geddes 1994; Grindle 2012). It is for these reasons that patronage politics has received considerable attention among policy-makers and international organizations that seek to promote the professionalization of the state in transition and developing countries (Dimitrova 2002; Andrews 2013).

This Research Note adds to these debates by examining patterns of party patronage in twenty-two countries from five regions. The dataset that is presented here is based on the same methodology providing a unique opportunity for the comparison of countries and regions that are usually studied separately. The Research Note addresses three questions that are at the center of debates on party patronage, which we will below define as the power of political parties to make appointments to the public and semi-public sector. First, it examines the scope of party patronage, that is, the range of state institutions that is subject to political appointments and the extent to which patronage reach into state institutions (cf. 'depth of patronage'). Our dataset allows for the comparison of patronage across countries and regions as well as *within* countries across types of institutions, policy areas and levels in institutional hierarchies. The Research Note therefore presents a starting point for a more fine-grained understanding of patronage practices around the world.

Second, the Research Note examines the motivation of parties and politicians for appointing people to positions within the state, in particular, the distinction between political appointments made for the sake of political 'control' as opposed to the 'reward' of political supporters. Our dataset hence provides an empirical assessment of assumptions from large parts of the comparative politics literature that refer to patronage as a form of clientelistic politics for the reward of supporters in exchange for political services including electoral support, on the one hand, and the common understandings in the comparative public administration literature of political appointments as a management tool for the political control of policy-making and implementation.

Third, we examine in more detail the criteria that parties and politicians prioritize when selecting personnel for political appointments. We focus on the selection on professional, political and personal grounds in order to better understand whether key selection criteria such as professional competence and political loyalty are complementary or mutually exclusive.

Our chief empirical concern is to examine these three aspects of party patronage on a cross-national and cross-regional basis. We also examine differences across policy domains and types of institutions to identify patterns of patronage across regions and countries and within countries. The analysis of this data yields an updated and comprehensive *state of the art* assessment in the field of party patronage in contemporary democracies. The paper begins with a discussion of the concept of party patronage and the methodology that was employed when compiling the dataset. We then present the empirical results and conclude with a discussion of avenues for future research.

Concepts, Research Design and Methodology

The key concept that we employ in this Research Note is that of party patronage. In contrast to most studies written in the tradition of particularistic politics, clientelism and corruption (Scott 1969; Eisenstadt & Roninger 1980), we use a relatively narrow but also more precise concept of party patronage, limiting the phenomenon to political appointments (Sorauf 1959; Wilson 1973; Kopecký et al. 2012). Unlike many other studies in the field of clientelism and patronage politics, which include various personal rewards and gifts, allocation of public service projects, contracts or licenses, pork-barrel legislation etc. as forms of patronage, this research note is exclusively concerned with the ability of political parties to appoint individuals to (non-elective) positions in the public and semi-public sector, including posts in core civil service, foreign embassies, state-owned companies, quangos or regulatory agencies, and the practical exercise of this ability. In other words, our major empirical concern is to establish how far are political parties in control of the allocation of public positions.

We therefore see party patronage as related but conceptually and empirically distinct from both clientelism (i.e. exchange of benefits in order to secure votes) and also from corruption (i.e. exchange of public decisions for private gain).¹ At the same time, our understanding of party patronage resonates with definitions of civil service politicisation (e.g. Peters & Pierre 2004), in particular, those that focus on political appointments to positions that are nominally within the scope of the professional civil service (Lewis 2008).

However, three caveats apply. First, party patronage in our conceptualization includes appointments where merit and professional qualifications – rather than only partisan and political criteria – may have been taken into account. Rather than excluding merit or professional competence by definition, we empirically investigate the criteria party politicians employ when making appointments. Second, party patronage in our conceptualization includes appointments of non-partisan individuals. Our empirical interest does not include only the appointments of party members but rather all appointments in which parties and their politicians play a meaningful role. However, the residual category of non-patronage appointments remains meaningful. It includes, for instance, all public appointments in the hands of the civil servants and various professions (doctors, judges etc.).

¹ For a more detailed discussion on the differences between patronage, clientelism and corruption, see Piattoni (2001) and Kopecký et al. (2012).

The third caveat concerns the term *party* patronage. In practice, appointments made by parties and individual politicians are hard to distinguish. Most appointments within modern states are officially undertaken by individual politicians (usually ministers). In this legal sense, party patronage rarely exists. A key question therefore is the extent to which parties are involved in practice when ministers and other top executive politicians appoint: Is the party the principal and the minister the agent or vice versa? Strictly speaking, party patronage should imply that the mechanisms of control within parties are sufficiently strong for politicians, who occupy executive office in the name of the party, to merely appoint whoever the party proposes. Yet in presidential democracies, in particular, individual party politicians often appoint from within their own networks; the parties are relatively empty organisational shells (Scherlis 2013). Our survey and complementary research provides a tentative tool to distinguish these types of patronage politics.

With these caveats in mind, the dataset brings together data collected in independent research projects in 22 countries from 2006 to 2014.² All projects used the methodology based on an expert survey developed by Kopecký et al. (2012). The 22 countries cover five regions (see table 1). This allows us to engage in a broader comparative analysis of party patronage.

Regions	Western	Eastern	Southern	Latin America	Africa
	Europe	Europe	Europe		
Countries	Europe Austria (2008-10) Denmark (2009) Germany (2008-10) Iceland (2008) Ireland	Europe Bulgaria (2007) Czech Republic (2007) Hungary (2008-9) Romania (2012-3)	Europe Greece (2009) Italy (2008) Portugal (2008-9) Spain (2008-9)	Argentina (2007-08) Dominican Republic (2013) Paraguay (2012) Uruguay (2014)	Ghana (2007) South Africa (2006)
	(2009) Netherlands (2009-10) Norway				

 Table 1: Countries Included in the Dataset (with year of data collection)

² The data can be obtained by sending a request to any one of the authors.

(2009-10) UK (2009)		

The survey comprised 947 experts; these were sampled through snowballing from, principally, six groups: academia, the non-governmental sector, donors, media, bureaucracy, political appointees and politicians. Experts were chosen for their knowledge of patronage in nine policy areas in each country: the judiciary, economy, finance, foreign service, healthcare, culture and education, military and police, media and regional government.³ Following Peters (1988), these nine areas were selected to cover a generic model of the state.

The data provides patronage estimates for 179 policy areas in 22 countries. Each policy area was further divided into three types of institutions: ministries, NDACs (non-departmental agencies and commissions) and executing institutions (policy delivering and commercial institutions, such as state-owned enterprises or embassies). In each country, research teams utilized a common protocol to draw up a list of institutions falling under these policy areas and institutional types.

Semi-structured, face-to-face interviews with experts then provided quantitative estimates and qualitative accounts of patronage. The interview protocol introduced and defined the phenomenon studied, presented quantifiable response options and permitted a qualitative discussion of the meaning and interpretation of each category to enhance measurement validity. Responses on closed-end questions were subsequently coded for use in SPSS format.

Three common patronage indicators were estimated. The first – the Index of Party Patronage (IPP) – was calculated by multiplying the median values for coded expert estimates of the range and depth of patronage in each of the nine policy areas and three institutional types. Range and depth of patronage were measured in separate questions. Whether respondents believed party appointments happened in some (score=1), most (2) or all (3) institutions in the institutional arena and policy area yielded the patronage range

³ Depending on the territorial structure of the state, the regional government category included the state level, provincial level or regional level of public administration in the countries under study. It did not include the local government level.

estimate; whether respondents believed party appointments happen on the top managerial level (1), middle level (2), or lowest level (3) yielded the patronage depth estimate. Because of the ordinal nature of the data, the median score as a measure of central tendency was used (Healy 1999:78).

The IPP was subsequently aggregated to produce policy area and country estimates, standardized from 0 (no party politicization of the state) to 1 (full party politicization). To facilitate interpretation of the Index, note that a value of 0.65 implies that parties appoint in most institutions at all levels of the administration; a value of 0.4 that parties appoint in most institutions at top and middle levels; and a value of 0.1 that parties appoint in a limited number of institutions at only the top level.

The second indicator measures parties' motivations for appointments. Following the question 'Why do parties appoint'?, it reports the proportion of respondents opting for one of three answers: 'reward to members and activists', 'control of various aspects of the policy-making process and institutions', or 'a combination of both reward and control'.⁴ These answers were coded for each policy area within countries.

The third indicator captures the criteria prioritized by parties when appointing, thus illuminating the characteristics of appointees. It does so by reporting the proportion of respondents mentioning any of three criteria as explanations for being appointed to a state position: professional background, political allegiance, personal connections or other criteria deemed relevant.⁵ Respondents could further opt for one or several selection criteria allowing for the possibility that both political and professional considerations influence appointments.

These three indicators improve upon existing studies in several ways. While precisely measuring patronage as a phenomenon of covert politics is elusive (Müller 2000), the indicators broaden the scope of patronage measurement by including ministries, agencies and executing institutions alike, rather than only one type of state institution. Contrary to other cross-country expert surveys (Dahlberg et al. 2013; Kitschelt 2014), they also go beyond country-level data. This adds validity, as it takes into account within-country variation of patronage across policy areas and institutions. In addition, it does not suffer from the validity limitations of proxy indicators – such as personnel expenditures and state employment

⁴ The full text of the question reads: "In your opinion, why do political parties actually appoint people to these jobs? Are they interested in rewarding their loyal party activists and members with state jobs or do they want to control these sectors and institutions by having personnel linked to the party appointed in them?"

⁵ The full text of the question reads: "Now, we want to ask you a question about the people appointed by political parties to these positions. Would you say that they have gotten their jobs because they are professionally qualified for them, or because of their political link, or because of their personal allegiance, or any other allegiance?

trajectories – employed elsewhere (Calvo & Murillo 2004; O'Dwyer 2006; Grzymala-Busse 2007; Remmer 2007). These indicators are often influenced by factors beyond the ability and likelihood of parties to appoint and may thus not reflect patronage practices (Kopecký et al. 2012).

The expert survey also took an important duty of care to mitigate bias: at least four experts were surveyed in each policy area; and, on average, roughly 43 semi-structured expert interviews were conducted per country. Confidence in the validity of estimates as *approximations* of patronage is thus enhanced. Lastly, rather than basing inferences on assumptions about motivations and uses of party patronage, the survey examines them empirically.

Patterns of Party Patronage in Contemporary Democracies

The Index of Party Patronage (IPP)

According to the expert survey, patronage is anything but a phenomenon of the past. With an average IPP score of 0.43, parties appoint at top- and mid-levels in most state institutions in the countries in the dataset. The 22 countries thereby differ starkly in the prevalence of patronage, with IPP values from 0.09 in the United Kingdom to 0.98 in the Dominican Republic (figure 1).

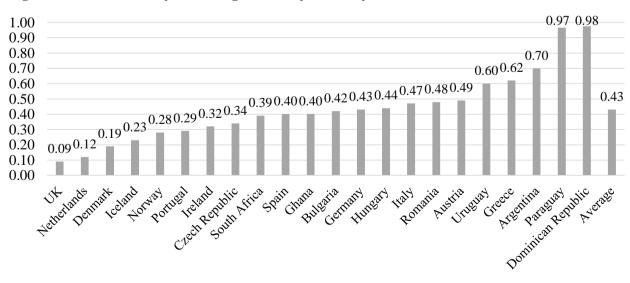
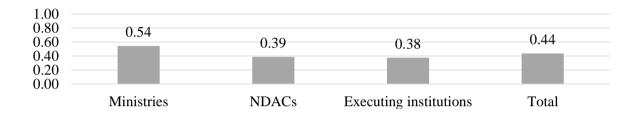


Figure 1: Index of Party Patronage (IPP) by Country

The scope of party patronage varies not only across countries, but also across types of institutions – albeit less so. The standard deviation of patronage scopes across institutional

types is roughly a third of cross-country deviation. When comparing the IPP across types of institutions, ministries are found to register by far the highest patronage scope (0.54). NDACs and Executing Institutions score substantially lower, at 0.39 and 0.36 respectively (figure 2).⁶ The greater politicization of ministries holds across all regions covered in the survey: Western Europe, Eastern Europe, Southern Europe, Africa and Latin America.





Party patronage also varies across policy areas – albeit with only roughly 58 per cent of the standard deviation of institutional types (figure 3).⁷ Scholarly works examining intra-country variation in state politicization would thus do well to give greater prominence to types of institutions – rather than solely cross-sector variation (Gingerich 2013). Across policy areas, Media (0.43) registers the highest average patronage scope. That parties prioritize political control of public media may not surprise given its potential centrality for re-election. Economy and Health also come out with relatively higher patronage scores. We could argue that health policy and economic policies such as industrial policy and privatisation are high-risk areas for corruption and hence also with particular appeal for party patronage. By contrast, Finance (0.32), Education and Culture (0.32), and Military and Police (0.33) score lowest. This finding is congruent with scholarly works pointing to, first, incentives to depoliticize public finances given its centrality in macroeconomic performance; and, second, the role of professional groups – such as teachers and policemen – as constituencies for depoliticization (Leonard 2010; Grindle 2012; Meyer-Sahling & Jager 2012).

Figure 3. Index of Party Patronage (IPP) by Policy Area

⁶ Note that the data does not differentiate between NDACs and Executing Institutions in the cases of Uruguay, Paraguay and the Dominican Republic. The conclusions are not affected by this conflation.

⁷ Figure 3 only includes countries with data for the eight policy areas included in the figure. Germany, Paraguay, Uruguay and the Dominican Republic are thus excluded.

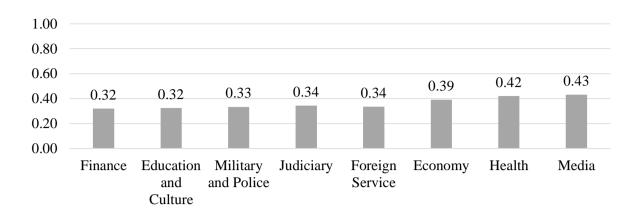


Figure 4 shows that party patronage also varies across regions.⁸ Exploring such regional variation is insightful not least to examine the extent to which regional historical, political, legal and cultural commonalities shape patronage patterns. The five regions covered in the survey differ in legacies of pertinence for patronage, from patrimonalism and corporatism in Latin America to British colonial institutions in parts of Africa, communist state legacies in Eastern Europe, long-standing Weberian bureaucracies in Western Europe and clientelist democratic legacies in Southern Europe, to name a few (see, among many, Fukuyama 2014). The dataset may, of course, not claim representativeness for all regions. While European regions are well-covered, only four countries are sampled in Latin America. More problematically, in Africa, the two countries included – Ghana and South Africa – share a British colonial legacy and relatively successful democratization episodes. These attributes may make for less politicization than in the remainder of Africa. This should be borne in mind when interpreting the data.

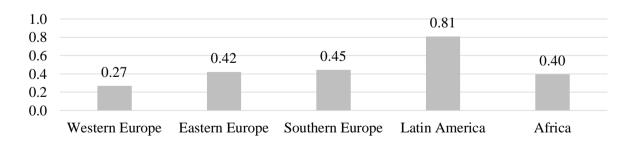


Figure 4. Index of Party Patronage (IPP) by Region

⁸ The regional classification is but one of many potential country classifications. For space limitations, others are not explored. Other scholars may utilize the data to examine other analytically pertinent country classifications, such as by waves of democratization, income or human development.

With this caveat in mind, the scope of patronage varies between 0.27 (Western Europe) and 0.81 (Latin America) across regions. Eastern Europe (0.42), Southern Europe (0.45) and Africa (0.40) score roughly around the dataset average. Western European countries occupy the five lowest positions in the IPP, while Latin American countries occupy four of the five highest ranks.

On average, patronage is restricted to the highest levels of state institutions in Western Europe, while it permeates all levels of the hierarchy in the large majority of state institutions in Latin America. This confirms evidence from qualitative studies pointing to high state politicization in Latin America, and relatively low politicization in Western Europe (Page & Wright 1999; Peters & Pierre 2004; Grindle 2012).

These patterns are insightful not least for scholars studying the determinants of patronage. To illustrate this assertion, consider congruence of these patterns with just two – of many hypothesized – key determinants: economic development and regional legacies. In regards to the former, the cross-country data suggests that accounting for politicization solely through variation in economic development is not warranted (e.g. Kitschelt & Kselman 2013 for a corresponding critique). Uruguay – with the least patronage in Latin America in the dataset – is more politicized than Romania (0.48) and Ghana (0.4), the countries with the most patronage in Eastern Europe and Africa respectively. Yet, Uruguay's GNI per capita is 68 per cent higher than Romania's and more than 8.5 times higher than Ghana's (World Bank 2015).

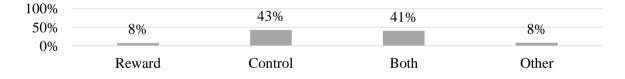
Differential regional legacies appear more plausible at first sight. The standard deviation of patronage across regions is twice that of patronage within regions. Yet region-specific legacies by no means predetermine the scope of patronage. Significant intra-regional differences remain. To illustrate, patronage scopes range from 0.6 (Uruguay) to 0.98 (Dominican Republic) in Latin America; from 0.29 (Portugal) to 0.62 (Greece) in Southern Europe; and from 0.09 (UK) to 0.49 (Austria) in Western Europe. Regional legacies thus do not suffice to explain patronage patterns, either. Instead, multiple concurrent causes are likely to produce the observed variation in party patronage.

Motivations for Party Patronage

As aforementioned, two different motivations of (party) politicians to appoint within the state are distinguished: a desire to control state institutions, for example in order to ensure formulation and implementation of policies compatible with politician's aims; and a desire to reward party or politician's supporters, activists or even friends and family, for example for their electoral support or for their loyal service to the party. The distinction between different motivations for patronage appointments is not only interesting in itself, but also underscores two rather different general patterns of patronage politics: one which is clientelistic in nature and where public jobs are used on a large scale as currency for purchasing votes, mobilizing grass-root activism and establishing loyal clienteles (Piattoni 2001; Kitschelt & Wilkinson 2006; Stokes et al. 2013); and one which is non-clientelistic and where public jobs are used as a resource to exert control over, and establish presence within the state (Bearfield 2009; Jalali & Lisi 2009; Kopecký et al. 2012).

As aforementioned, the expert survey sought estimates on whether parties were motivated by "control," "reward," "both" or "other motivations" when appointing. The implication from the data is clear: across the 22 countries, patronage serves either solely purposes of control of state institutions (43%), or both control and reward for political support (41%) (figure 5). This suggests that parties use patronage either principally as a resource to control the state through networks of political appointees in state institutions, or as a control *and* electoral resource – yet rarely solely as an electoral resource.⁹ Studies equating patronage solely with 'jobs for votes' are thus misguided.

Figure 5. Party Motivations (Average across Countries)



This conclusion holds across regions. In no region or country is the traditional clientelist conception of patronage as reward the most important category, although it is higher in Latin America (11%) than elsewhere. Patronage motivations across regions vary principally in regards to whether 'control' or 'control *and* reward' are dominant. Perhaps unsurprisingly, patronage is principally motivated by control in Western Europe. In Latin America, Southern

⁹ Note, however, that, for our interviewees, "control of state institutions" meant slightly different things. Meanings ranged from control of policy-making and implementation to control of policical content/media coverage and control over possibilities for building clientelistic and corrupt networks in the state. Yet these different interpretations all stress the benefit patronage appointments bring to the appointing agent – the party – as opposed to the appointee, which is captured by the reward motivation.

Europe and Eastern Europe, in contrast, patronage serves as both a control *and* an electoral resource (figure 6).¹⁰

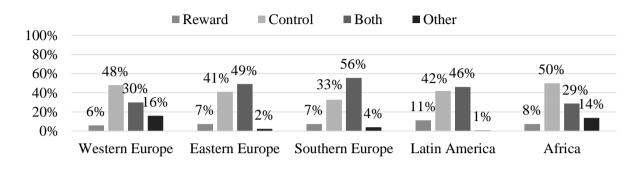
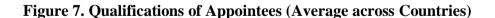
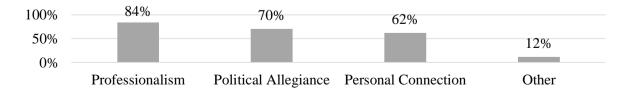


Figure 6. Motivations of Party Patronage by Region

Characteristics of Patronage Appointees

Party patronage varies not only in scope and motivations, but also in the characteristics of appointees. To explore this variation, the expert survey inquired about the criteria prioritized by parties when appointing: professionalism, political allegiance or personal connections (figure 7). On average, professionalism is the most important criterion for selecting appointees in the 22 countries sampled (84%). This is followed by political allegiance (70%) and personal connections (62%). Prima facie, this is welcome news: if professionalism of appointees takes centre stage, the effect of patronage on organizational performance in state bureaucracies is likely to be less pernicious (cf. Gallo & Lewis 2012). The relatively high proportions for all three criteria, however, imply that parties typically prioritize multiple criteria when appointing to the state. Party politicians thus frequently select appointees who are, concurrently, professionally competent, loyal to the party and personally connected to an individual in the party.





¹⁰ In Africa, control is the dominant motivation. As aforementioned, this may, however, be an artefact of case selection.

Moreover, the characteristics of appointees differ markedly across regions. Professionalism trumps in Western and Southern Europe; political allegiance is central in Eastern Europe and Latin America; and personal allegiance is prioritized in the two African countries (Figure 8). With this in mind, the next section will explore associations between the three distinct patronage dimensions in the dataset.

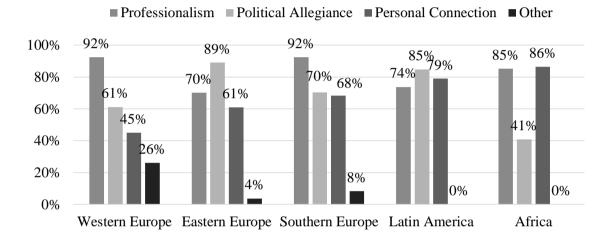


Figure 8. Qualifications of Appointees by Region

From Jobs-for-Votes to Democratic Responsiveness? Patronage Prevalence and the Nature of Patronage

To complement the analysis of patronage patterns, we examine associations between patronage scopes, motivations and appointee qualifications. To our knowledge, this analysis is a first in the literature. It sheds light on the extent to which the nature of patronage – its motivations and the characteristics of appointees – evolves with changes in the extent of patronage. Such an evolution is deductively intuitive. With a lower patronage scope, the capacity of parties to appoint is curtailed. Control could then become more central: parties need to ensure a responsive state apparatus with fewer appointees. Concurrently, reward may become less valuable: elections are less likely to be won with (fewer available) jobs-for-votes offers. With control-motivated patronage taking center stage, we may expect parties to seek more professional appointees. Controlling state institutions is likely to require more professional competence than electoral campaign support.

If these expectations are true, we might expect that the more limited the patronage scope, the more patronage would revolve around assuring the democratic responsiveness of bureaucracy through professionally-qualified appointees rather than the clientelist mobilization of votes through appointments of party members.

This analysis indicates that the expected relations are common but several exceptions are noteworthy. The first hypothesized association – between patronage scope and motivations – is the most tenuous one. Countries are, as noted, split in regards to whether control or control *and* reward is the principal patronage motivation. Per our expectation, patronage scopes are negatively associated with 'control' (r = -0.20) and positively with 'control and reward' (r = 0.45). Control is the dominant motivation in only one country with high patronage (Argentina); and *not* the dominant motivation in only one country with low patronage (Portugal) (table 2). A negative association between patronage scope and controlmotivated patronage thus exists, yet is not deterministic. This is unsurprising. As in Argentina's central government, patronage may be extensive where it serves to secure state control in contexts of weak formal control mechanisms and limited incumbent trust towards public employees appointed by predecessors, for instance (Scherlis 2013).

Scope	Low	Medium	High
Principal Motivation	(0-0.29)	(0.3 – 0.6)	(0.61-1)
Control	Denmark, United Kingdom, Norway	Ghana, South Africa, Germany, Austria, Czech Republic, Hungary, Uruguay	Argentina
Control & Reward	Portugal	Iceland, Ireland, Spain, Romania, Bulgaria ¹¹	Greece, Paraguay, Dominican Republic

Table 2. Patronage Scope and Motivations: Country Classification

As expected, control is also associated with more professional appointees: professionalism trumps where patronage is principally motivated by control (table 3). Vice versa, however, professionalism also trumps in three countries – Iceland, Italy and the Netherlands – in which patronage is principally motivated by control *and* reward (Kopecký et al. 2012). While more 'control *and* reward' (rather than solely control) motivated patronage is thus negatively associated with professionalism (r = -0.49); and positively associated with political allegiance (r = 0.45), this association is, once again, not deterministic.

¹¹ Control and Control and Reward are equally important in Bulgaria.

Qualifications	Professional (>=0.7)	Professional & political	Political allegiance
Principal Motivation		allegiance (>=0.7)	(>=0.7)
Control	United Kingdom, Denmark, Norway, South Africa, Ghana	Hungary, Czech Republic, Argentina, Germany, Austria	
Control & Reward	Iceland, Italy, Netherlands	Portugal, Ireland, Spain, Greece	Bulgaria, Romania Paraguay, Dominican Republic

Table 3. Patronage Motivations and Appointee Qualifications: Country Classification

In accordance with our theoretical expectations, appointees are also less professional (r = -0.54) and more politically allegiant (r = 0.52) where the scope of patronage is greater. Outliers are less present in this association. Where the scope of patronage is limited, professionalism trumps; where patronage is pervasive, political allegiance takes center stage (table 4). Patronage thus prioritizes professionalism where it is limited, and political allegiance where it is extensive.

Table 4. Patronage Scope and the	Qualifications of Appointees.	Country Classification
Table 4. I all bliage Scope and the	Quantications of Appointees.	Country Classification

Scope	Low	Medium	High
Qualifications	(0-0.3)	(0.31 – 0.6)	(0.61-1)
Professional (>=0.7)	Denmark, United Kingdom, Norway, Netherlands	Iceland, Ghana, South Africa, Italy	
Professional & political allegiance (>=0.7)	Portugal	Germany, Spain, Austria, Czech Republic, Hungary, Ireland	Greece, Argentina
Political allegiance (>=0.7)		Bulgaria, Romania	Paraguay, Dominican Republic

The nature of patronage thus tends to evolve with its scope. Where patronage is extensive, it prioritizes political allegiance of appointees and is motivated by control of state institutions *and* reward for political support. In other words, it serves parties as a resource to gain electoral support *and* control the state through the embedment of a network of party political appointees. In contrast, where patronage is limited, it typically revolves around control of state institutions through professional appointees. Outliers exist, however, as exemplified by Argentina and Portugal. While the scope, motivation and focus of appointee qualifications therefore tend to be closely related, the exceptions indicate that the relation between dimensions of patronage remains an empirical question worthy of exploration.

Conclusion

This Research Note has presented a new dataset of party patronage in 22 countries from five regions. The data was collected based on the same methodology and provides a unique opportunity to compare patterns of patronage across countries and regions that are typically studied separately.

The exploration of the dataset has shown that party patronage is widespread across all regions including Western Europe. Regional differences are evident. Especially Latin America stands out with a higher scope of party patronage. The data further shows that patronage is particularly relevant for central government ministries, which are located closer to the centres of political power. Agencies and other non-ministerial bodies as well as executing institutions such as state-owned enterprises, hospitals, universities and the police are relatively less exposed to political appointments. This pattern has been shown to be consistent across all five regions covered in the Research Note.

There is also considerable evidence that patronage is more common in the higher ranks of the bureaucracy. The middle and lower ranks are mainly subject to political appointments in countries with a high scope of patronage, indicating that patronage creeps down institutional hierarchies rather than upwards.

Our data has further indicated that the control of policy-making and implementation is the most common motivation for making political appointments. This appears to be especially true for the low patronage cases of Western Europe. By contrast, in countries with a large scope of patronage, appointments serve both a control and a reward function. Our data hence indicates that the clientelistic understanding of party patronage as an electoral resource remains important. However, the data suggests that it is unusual to find settings in which appointments are exclusively made for the sake of rewarding party affiliates in exchange for political services and support.

Finally, the exploration of the dataset showed consistently that parties prefer to appoint, on average, politically and personally loyal professionals. In other words, it is problematic to assume a simple dichotomy between political and professional appointments, as politicians appear to be interested in both professional competence and political loyalty. The extent to which different selection criteria are applied does however remain an empirical question.

The main purpose of this Research Note has been the presentation of a cross-regional dataset on patterns of party patronage; the first of its kind. Yet the data provides a number of opportunities for further research. First, the cross-regional dataset increases the number of observations at the country level. It further increases the variation in the scope of patronage and for the study of other dimensions of patronage captured by the dataset.

Second, the cross-regional dataset yields new opportunities for the explanation of patronage politics. For instance, a cross-regional perspective allows for a comprehensive assessment of the impact of parliamentary, semi-presidential and presidential regimes on party patronage, which is not possible in research that focuses on one region only. Similarly, governance in Latin America, Africa and the European regions is subject to very different forms of international influence that will allow for a better understanding of party patronage.

Third, while cross-regional differences were evident, the exploration of the dataset has confirmed the importance of intra-regional variation in patronage politics. This suggests that determinants well known from the literature such as administrative traditions, the structure of political competition, the type of political parties – to name but a few prominent ones – are indeed essential for the explanation of variation in party patronage.

Finally, the dataset provides new avenues for the within-country analysis of patronage. Indeed the data points towards important differences across policy areas, types of institutions and organisational hierarchies. Both domestic and international factors are likely to be relevant here. For instance, the globalization of markets might have put pressure on governments to insulate, at least partially, the management of the economy and public finances from political interference. In the literature on the political economy of development in Latin America, these patterns are commonly discussed under the heading of 'pockets of effectiveness' (Leonard 2010; Bersch et al. 2013). By contrast, 'islands of excellence' in Central and Eastern Europe have been linked to the EU accession process (Goetz 2001). A

cross-regional perspective therefore opens new agendas for research as much as it presents an invitation for further research on party patronage around the world.

Bibliography

- Andrews, M. (2013). The Limits of Institutional Reform in Development: Changing Rules for Realistic Solutions. Cambridge: Cambridge University Press.
- Bearfield, D.A. (2009). What is patronage? A critical re-examination. *Public Administration Review* 69: 64-76.
- Bersch, K., Praça, S. & Taylor, M. (2013). State Capacity and Bureaucratic Autonomy Within National States: Mapping the Archipelago of Excellence in Brazil. Paper presented at the Latin American Studies Association Conference. Washington D.C., May 29 – June 1, 2013.
- Calvo, E. & Murillo, M.V. (2004). Who delivers? Partisan clients in the Argentine electoral market. *American Journal of Political Science* 48: 742-757.
- Cruz, C. & Keefer, P. (2015). Political parties, clientelism, and bureaucratic reform. *Comparative Political Studies* Early online view, 11 August 2015.
- Dahlberg, S., Dahlström, C., Sundin, P. & Teorell, J. (2013). *The Quality of Government Expert Survey 2008-2011: A Report.* Gothenburg: Quality of Government Institute.
- Dahlström, C. & Niklasson, B. (2013). The Politics of politicization in Sweden. *Public Administration* 91(4): 891-907.
- Dahlström, C., Lapuente, V. & Teorell, J. (2012). The Merit of meritocratization: Politics, bureaucracy, and the institutional deterrents of corruption. *Political Research Quarterly* 65 (3): 656-668.
- Dimitrova, A.L. (2002). Enlargement, institution-building and the EU's administrative capacity requirement. *West European Politics* 25(4): 171–190.
- Eisenstadt, S.N. & Roninger, L. (1980). Patron–client relations as a model of structuring social exchange. *Comparative Studies in Society and History* 22(1): 42–77.
- Evans, P. & Rauch, J.E. (1999). Bureaucracy and growth: A cross-national analysis of the effects of Weberian state structures on economic growth. *American Sociological Review* 64(5): 748–765.
- Fukuyama, F. (2014). Political Order and Political Decay: From the Industrial Revolution to the Globalization of Democracy. London: Profile Books.
- Gallo, N. & Lewis, D. (2012). The consequences of presidential patronage for federal agency performance. *Journal of Public Administration Research and Theory* 22(2): 219-243.

- Geddes, B. (1994). *Politician's Dilemma: Building State Capacity in Latin America*. Berkeley: University of California Press.
- Gingerich, D. (2013). Governance indicators and the level of analysis problem: Empirical findings from South America. *British Journal of Political Science* 43(3): 505-540.
- Goetz, K.H. (2001). Making sense of post-communist central administration: Modernisation, Europeanization or Latinization? *Journal of European Public Policy* 8(6): 1032-1051.
- Grindle, M. (2012). *Jobs for the Boys: Patronage and the State in Comparative Perspective.* Cambridge: Harvard University Press.
- Grzymala-Busse, A. (2007). *Rebuilding Leviathan: Party Competition and State Exploitation in Post- Communist Democracies*. Cambridge: Cambridge University Press.
- Jalali, C. & Lisi, M. (2009). Weak societal roots, strong individual patrons? Patronage and party organization in Portugal. *Revista Enfoques* 7(11): 411–470.
- Kemahlioglu, Ö. (2012). Agents or bosses? Patronage and intra-party politics in Argentina and Turkey. Essex: ECPR Press.
- Kitschelt, H. (2014). *Democratic Accountability and Linkages Project*. 2008-9 Dataset. Available at <u>https://web.duke.edu/democracy/data.html</u>
- Kitschelt, H. & Kselman, D. M. (2013). Economic development, democratic experience, and political parties: Linkage strategies. *Comparative Political Studies* 46: 1453-1484.
- Kitschelt, H. & Wilkinson, S. (eds) (2007). Patrons, Clients and Policies Patterns of Democratic Accountability and Political Competition. Cambridge: Cambridge University Press.
- Kopecký, P., Mair, P. & Spirova, M. (eds) (2012). Party Patronage and Party Government in European Democracies. Oxford: Oxford University Press.
- Leonard, D. (2010). Pockets of effective agencies in weak governance states: Where are they likely and why does it matter? *Public Administration and Development* 30: 91–101.
- Lewis, D.E. (2008). *The Politics of Presidential Appointments: Political Control and Bureaucratic Performance*. Princeton, NJ: Princeton University Press.
- Meyer-Sahling, J.-H. & Jager, K. (2012). Capturing the state: Party patronage in Hungary. In Kopecky, P., Mair, P. & Spirova, M. (eds), *Party Patronage in Contemporary European Democracies*. Oxford: Oxford University Press.
- Müller, W. (2000). Patronage by national governments. In Blondel, J. & Cotta, M. (eds), *The Nature of Party Government: A Comparative European Perspective*. Basingstoke: Palgrave, 141-160.

- O'Dwyer, C. (2006). *Runaway State-Building: Patronage Politics and Democratic Development*. Baltimore: Johns Hopkins University Press.
- Page, E.C & Wright, V. (eds) (1999). *Bureaucratic Elites in Western European States*. Oxford: Oxford University Press.
- Painter, M. & Peters, B.G. (eds) (2010). Administrative Traditions: Inheritances and Transplants in Comparative Perspective. Basingstoke: Palgrave.
- Panebianco, A. (1988). *Political Parties: Organization and Power*. Cambridge: Cambridge University Press.
- Peters, B.G. (1988). *Comparing Public Bureaucracies: Problems of Theory and Method.* Tuscaloosa: University of Alabama Press.
- Peters, B.G. & Pierre, J. (eds) (2004). *Politicization of the Civil Service in Comparative Perspective: The Quest for Control.* London: Routledge.
- Piattoni, S. (Ed.) (2001). Clientelism, Interests, and Democratic Representation: The European Experience in Historical and Comparative Perspective. New York: Cambridge University Press.
- Remmer, K.L. (2007). The political economy of patronage: Expenditure patterns in the Argentine provinces, 1983–2003. *The Journal of Politics* 69: 363-377.
- Scherlis, G. (2013). The contours of party patronage in Argentina. *Latin American Research Review* 48: 63-84.
- Scott, J. (1969). Corruption, machine politics, and social change. *American Political Science Review* 63(4): 1142–1159.
- Shefter, M. (1994). Political Parties and the State. Princeton: Princeton University Press.
- Sorauf, F. (1959). Patronage and party. Midwest Journal of Political Science 3(2): 115–126.
- Stokes, S.C., Dunning, T., Nazareno, M. & Brusco, V. (2013). Brokers, Voters and Clientelism: The Puzzle of Distributive Politics. Cambridge: Cambridge University Press.
- Wilson, J.Q. (1973). Political Organizations. New York: Basic Books.
- World Bank (2015) World Development Indicators. Washington, DC: The World Bank.